Durable Solutions

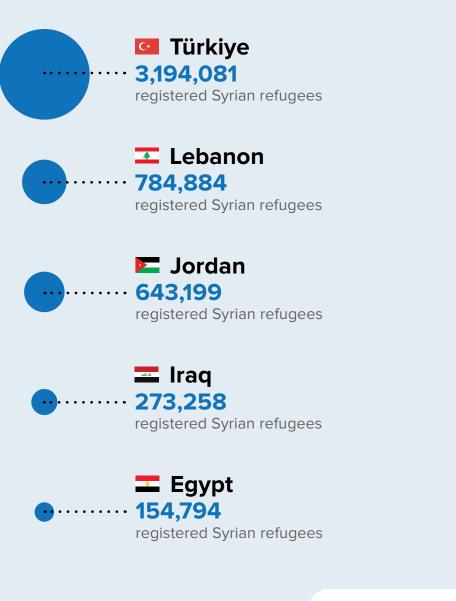
31 January 2024 / Türkiye, Lebanon, Jordan, Iraq, and Egypt

Durable solutions for refugees from Syria are based on a comprehensive protection and solutions strategy which seeks to: 1) support host country and community resilience; 2) enable refugee self-reliance, including access to services, legal work opportunities and livelihoods; 3) expand access to resettlement in third countries and other complementary pathways, and; 4) plan for the return of refugees to Syria, on a voluntary basis, when conditions for a safe, dignified and sustainable return are in place.

Registered Syrian Refugees in Host Countries

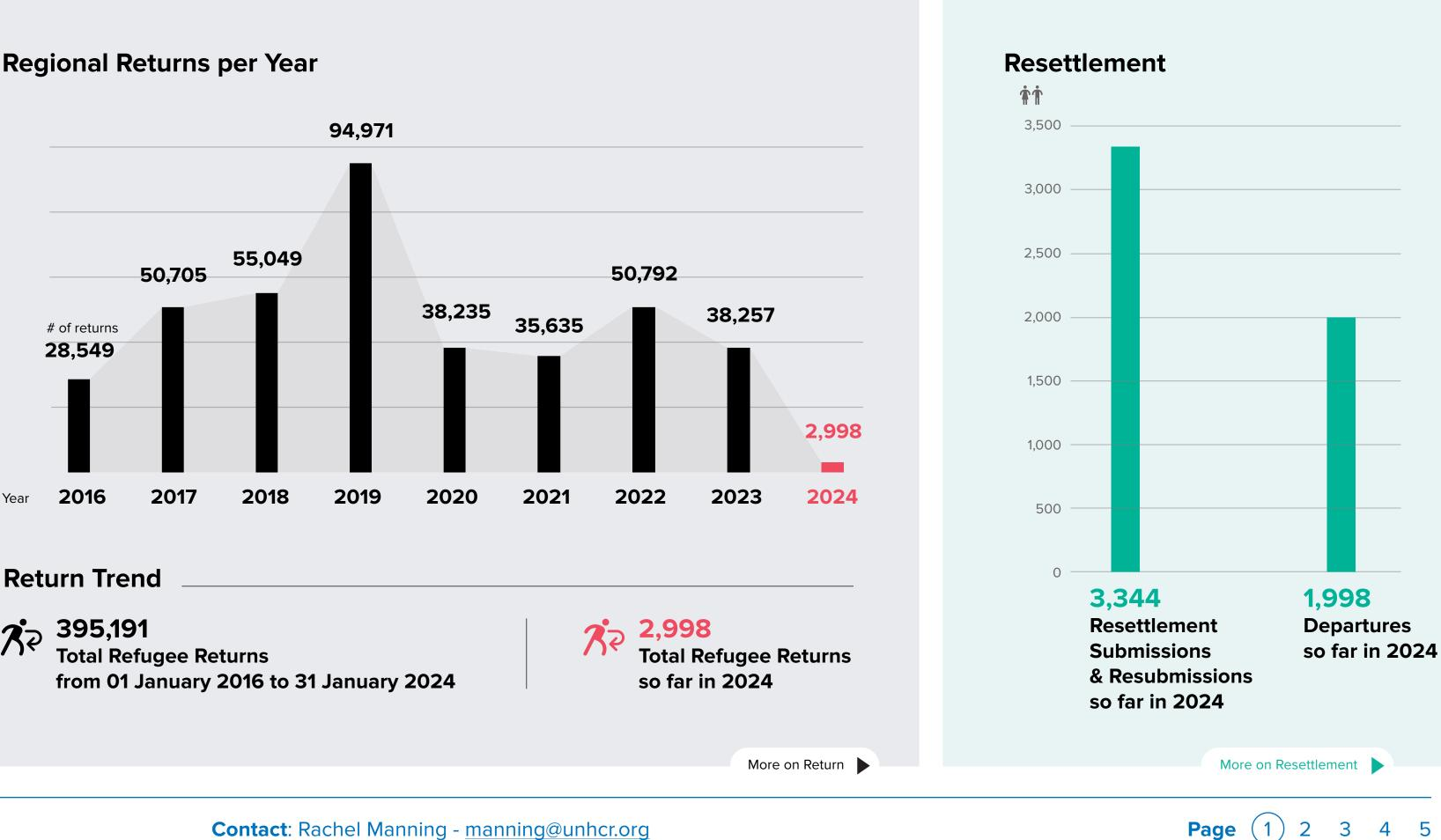
5,095,219

total Registered Syrian Refugees as of 31 January 2024 (Total includes Türkiye, Lebanon, Jordan, Iraq, Egypt, and North Africa)



More on Population

Regional Returns per Year



Return Trend











Registered Syrian Refugees in Host Countries

31 January 2024 / Türkiye, Lebanon, Jordan, Iraq, and Egypt

Registered Syrian Refugees in Host Countries

5,095,219

total Registered Syrian Refugees so far in 2024

(Total includes Türkiye, Lebanon, Jordan, Iraq, Egypt, and North Africa)

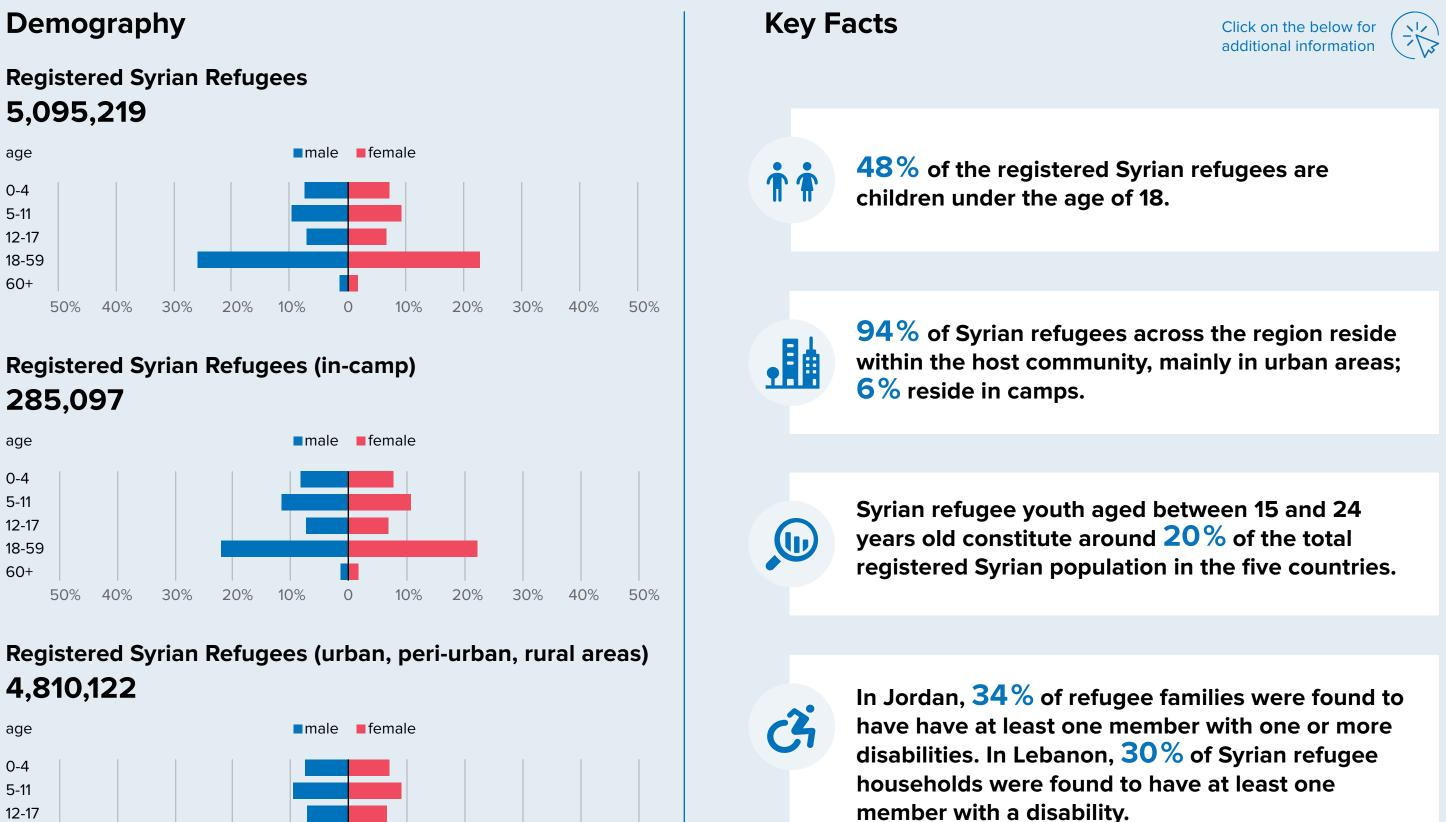
Türkiye 3,194,081 registered Syrian refugees

Lebanon 784,884 registered Syrian refugees

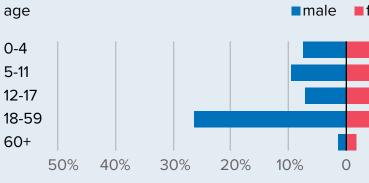
IJordan 643,199 registered Syrian refugees

📥 Iraq 273,258 registered Syrian refugees

Egypt 154,794 registered Syrian refugees



| 50% | 40% | 30% | |
|-----|-----|---------|-------------|
| | 50% | 50% 40% | 50% 40% 30% |



Data Source: UNHCR data portal





10% 20% 30% 40% 50%



Return Trends

31 January 2024 / Türkiye, Lebanon, Jordan, Iraq, and Egypt

Total Monitored Returns since 2016

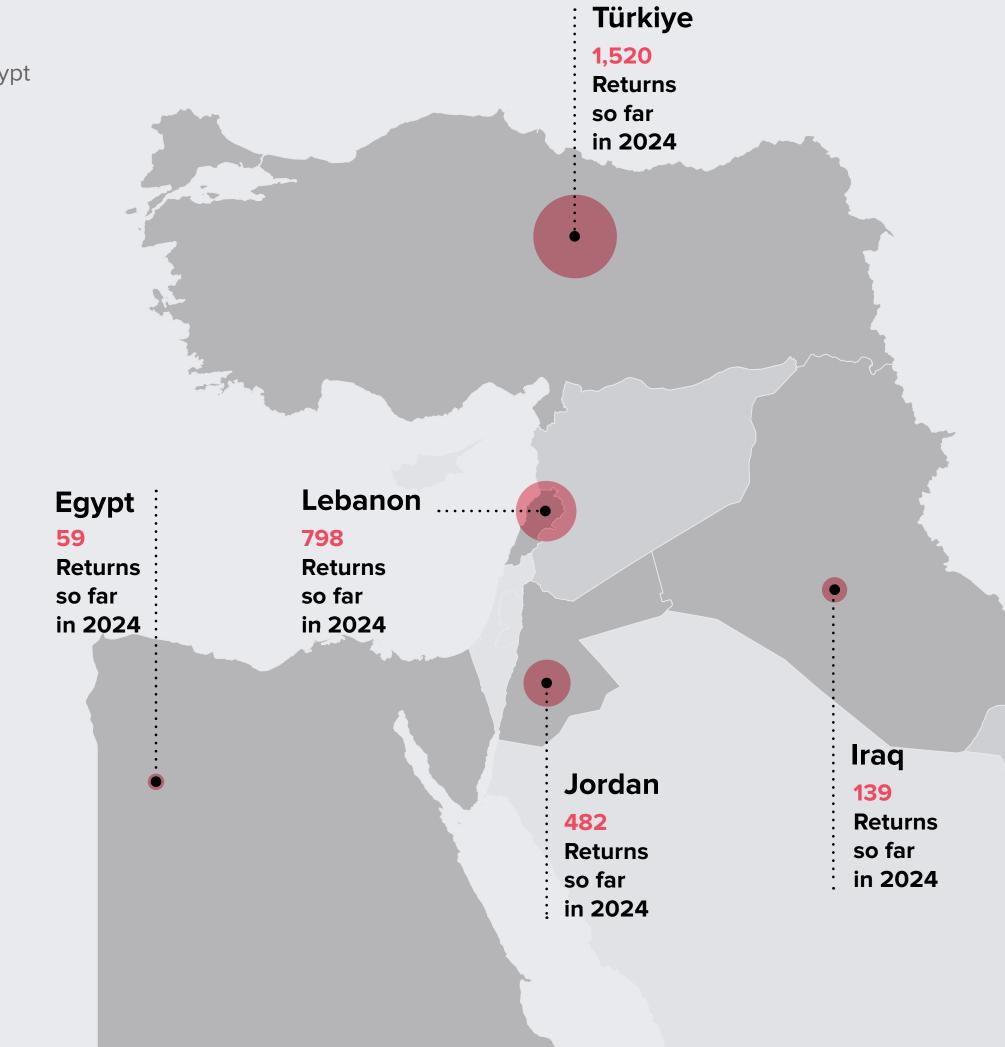
395,191

| Türkiye | 179,143 |
|----------|---------|
| Lebanon* | 87,218 |
| Jordan | 69,680 |
| Iraq | 55,350 |
| Egypt | 3,800 |

Total Monitored Returns so far in 2024

2,998

| Türkiye | 1,520 |
|---------|-------|
| Lebanon | 798 |
| Jordan | 482 |
| Iraq | 139 |
| Egypt | 59 |







Return Average

Daily Return Average in 2024: 97

Monthly Return Average in 2024: 2,998

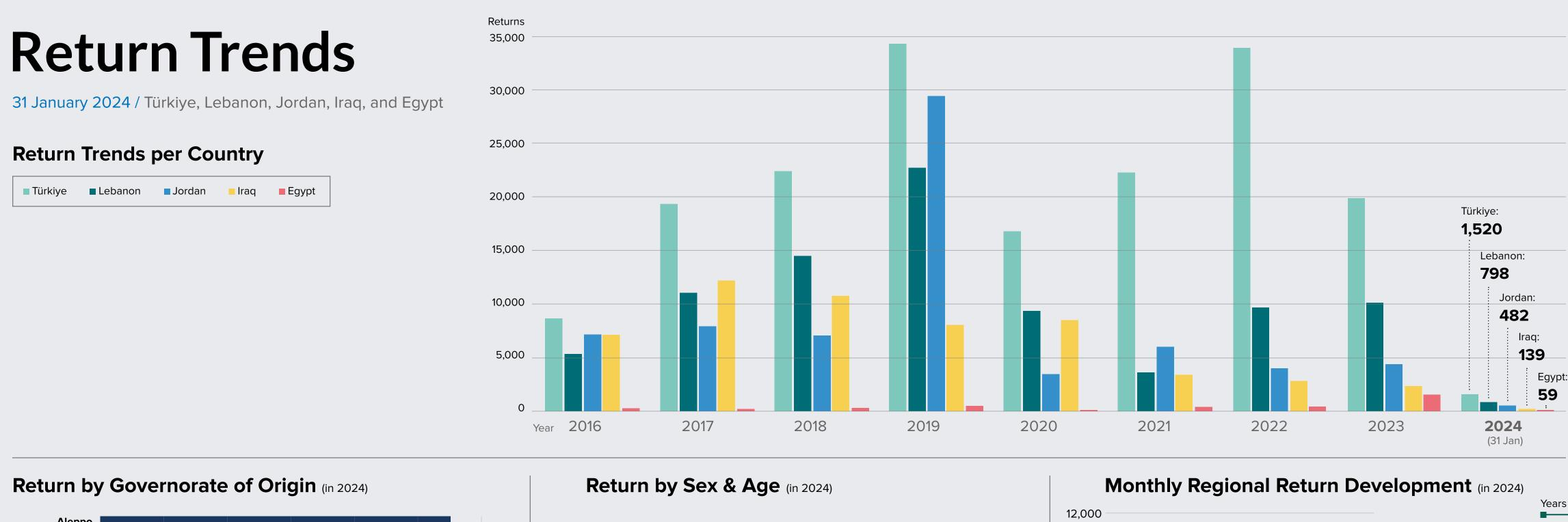
Notes:

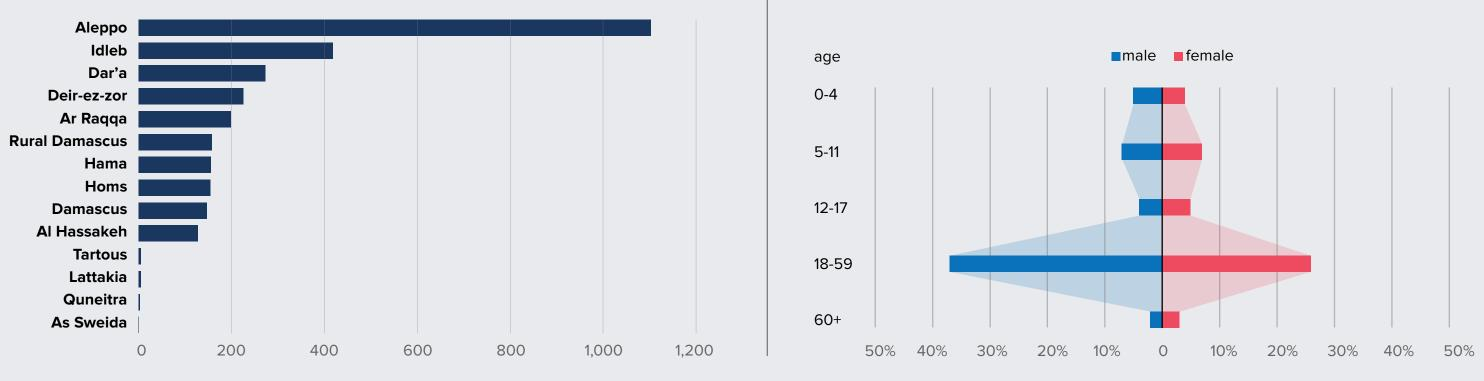
- 1. The numbers reported are only those verified or monitored by UNHCR and do not reflect the entire number of returns, which may be significantly higher.
- 2. Data until approximately 31 January 2024.
- 3. Data from 1 January 2016 to approximately 31 January 2024.

* Data for Lebanon includes only those verified by UNHCR; General Security reported additional figures from their Group Returns.



Page 1 2 3 4 5



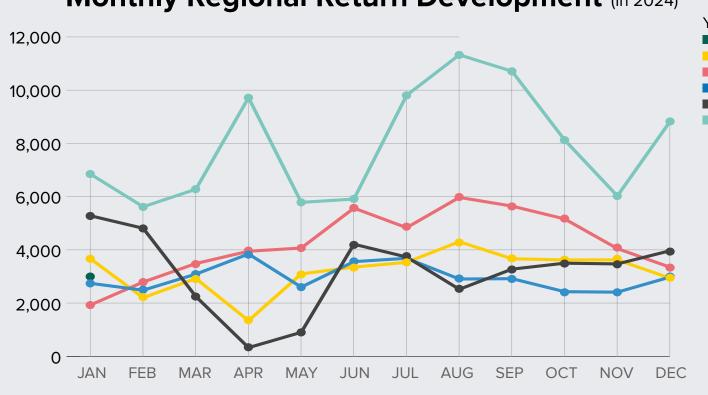


Data Source: UNHCR data portal

Contact: Rachel Manning - manning@unhcr.org







Years

| 2023 |
|------|
| 2023 |
| 2022 |
| 2021 |
| 2020 |
| 2019 |
| |



Resettlement Trends

31 January 2024 / Türkiye, Lebanon, Jordan, Iraq, and Egypt

Resettlement Submissions & Departures so far in 2024

2024 Submissions and Resubmissions 3,344

2024 Departures 1,998

T Lebanon

882 Submissions so far in 2024

374

Departures so far in 2024

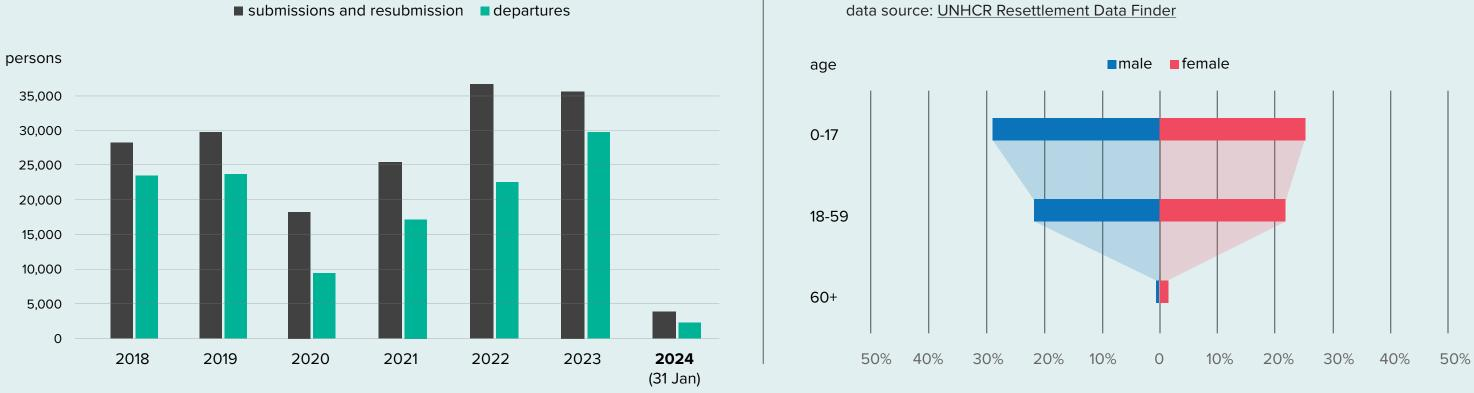
= Egypt

112 Submissions so far in 2024

169

Departures so far in 2024

Resettlement in Previous Years ■ submissions and resubmission ■ departures



Data Source: UNHCR data portal

Contact: Rachel Manning - manning@unhcr.org









Main Countries of Resettlement (in 2024)

data source: UNHCR Resettlement Data Finder

