

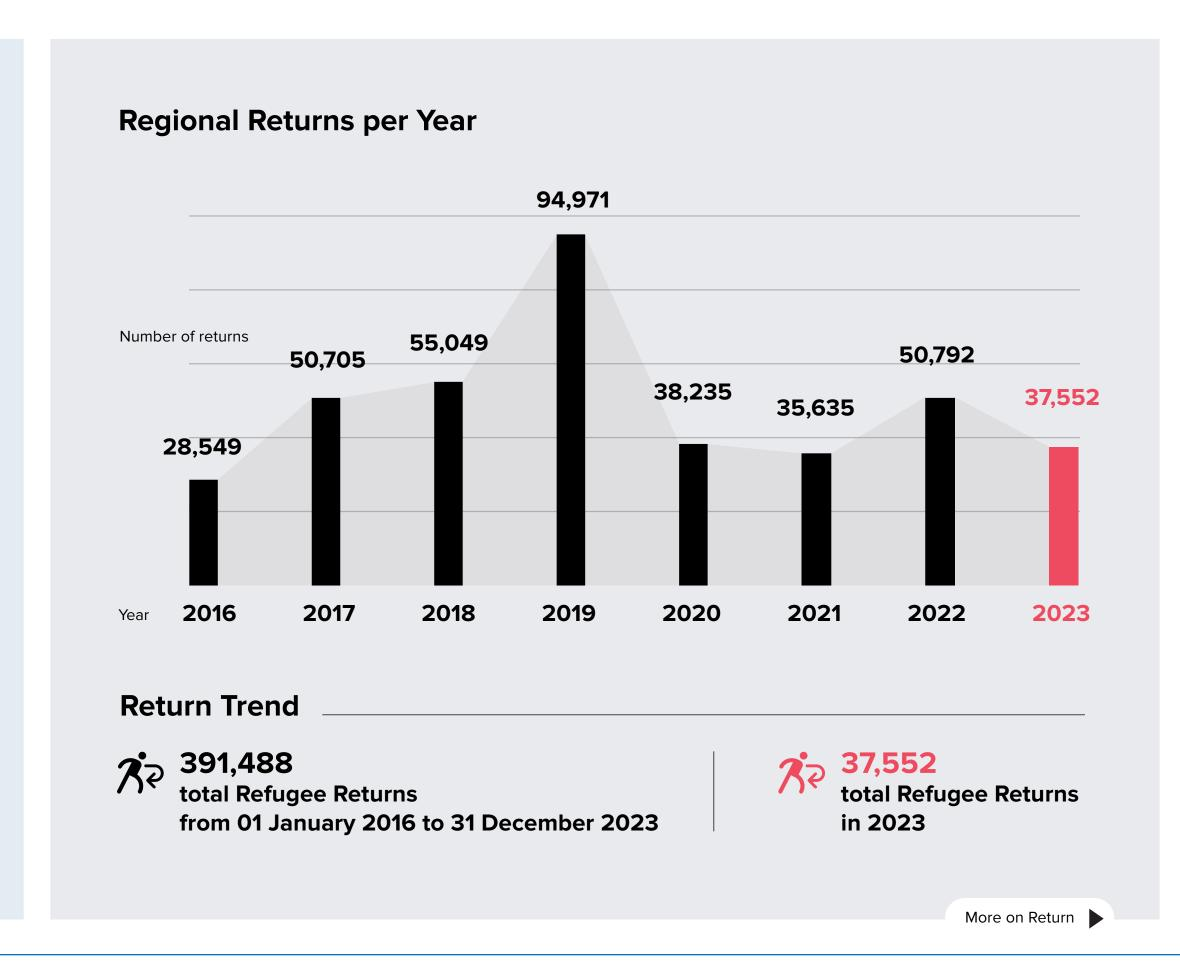


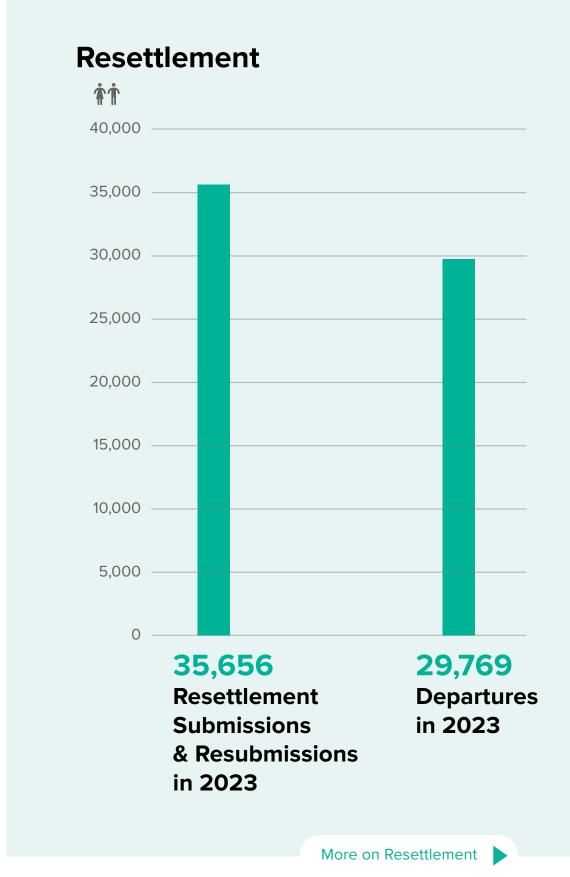
Durable Solutions

31 December 2023 / Türkiye, Lebanon, Jordan, Iraq, and Egypt

Durable solutions for refugees from Syria are based on a comprehensive protection and solutions strategy which seeks to: 1) support host country and community resilience; 2) enable refugee self-reliance, including access to services, legal work opportunities and livelihoods; 3) expand access to resettlement in third countries and other complementary pathways, and; 4) plan for the return of refugees to Syria, on a voluntary basis, when conditions for a safe, dignified and sustainable return are in place.

Registered Syrian Refugees in Host Countries 5,120,772 total Registered Syrian Refugees as of 31 December 2023 (Total includes Türkiye, Lebanon, Jordan, Iraq, Egypt, and North Africa) Türkiye 3,214,780 registered Syrian refugees Lebanon ···· 784,884 registered Syrian refugees Jordan ···· 649,091 registered Syrian refugees ___ Iraq ····· 273,258 registered Syrian refugees **Egypt •**······ 153,756 registered Syrian refugees





More on Population





Registered Syrian Refugees in Host Countries

31 December 2023 / Türkiye, Lebanon, Jordan, Iraq, and Egypt

Registered Syrian Refugees in Host Countries 5,120,772 total Registered Syrian Refugees in 2023 (Total includes Türkiye, Lebanon, Jordan, Iraq, Egypt, and North Africa) **Türkiye** 3,214,780



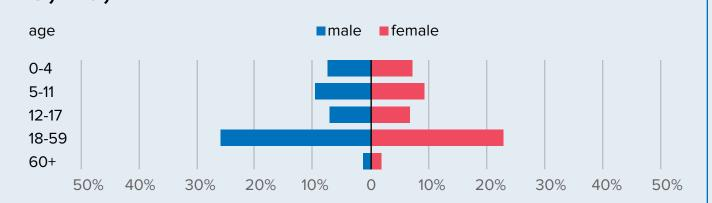
Egypt

registered Syrian refugees

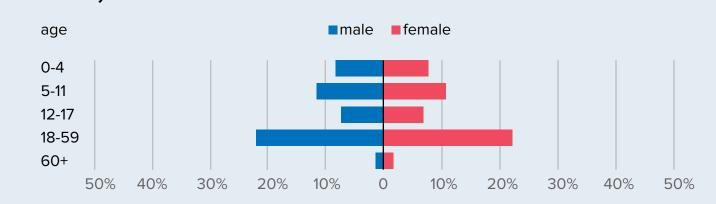
153,756

Demography

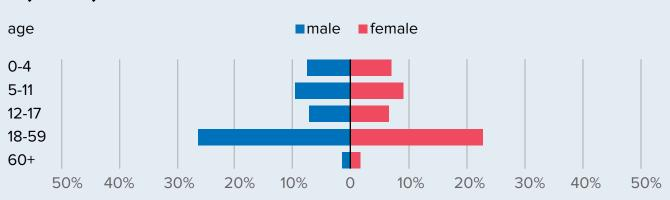
Registered Syrian Refugees 5,120,772



Registered Syrian Refugees (in-camp) 292,085



Registered Syrian Refugees (urban, peri-urban, rural areas) 4,828,687



Key Facts





48% of the registered Syrian refugees are children under the age of 18.



94% of Syrian refugees across the region reside within the host community, mainly in urban areas; **6%** reside in camps.



Syrian refugee youth aged between 15 and 24 years old constitute around 20% of the total registered Syrian population in the five countries.



In Jordan, 34% of refugee families were found to have have at least one member with one or more disabilities. In Lebanon, 30% of Syrian refugee households were found to have at least one member with a disability.





Return Trends

31 December 2023 / Türkiye, Lebanon, Jordan, Iraq, and Egypt

Total Monitored Returns since 2016

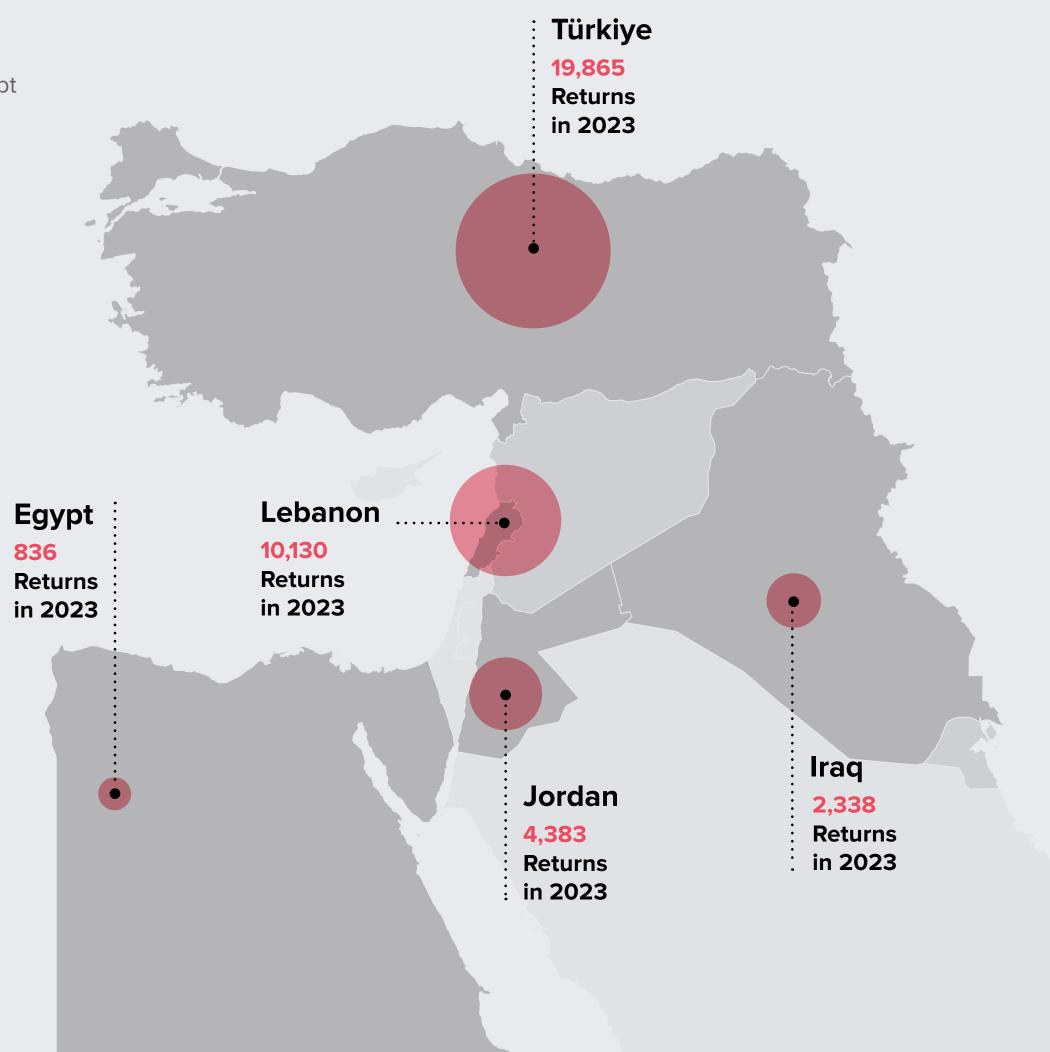
391,488

177,623 Türkiye 86,420 Lebanon* 69,198 Jordan 55,211 Iraq 3,036 **Egypt**

Total Monitored Returns in 2023

37,552

19,865 Türkiye 10,130 Lebanon 4,383 Jordan 2,338 Iraq 836 **Egypt**



Return Average

Daily Return Average in 2023

103

Monthly Return Average in 2023

3,129

- 1. The numbers reported are only those verified or monitored by UNHCR and do not reflect the entire number of returns, which may be significantly higher.
- 2. Data until approximately 31 December 2023.
- 3. Data from 1 January 2016 to approximately 31 December 2023.
- * Data for Lebanon includes only those verified by UNHCR; General Security reported additional figures from their Group Returns.



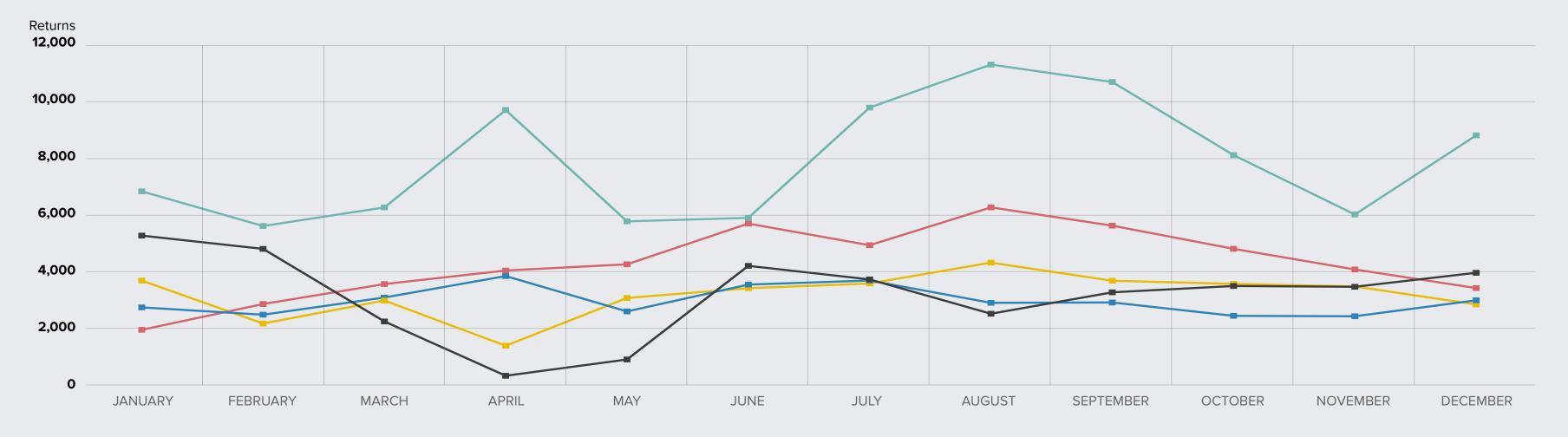


Return Trends

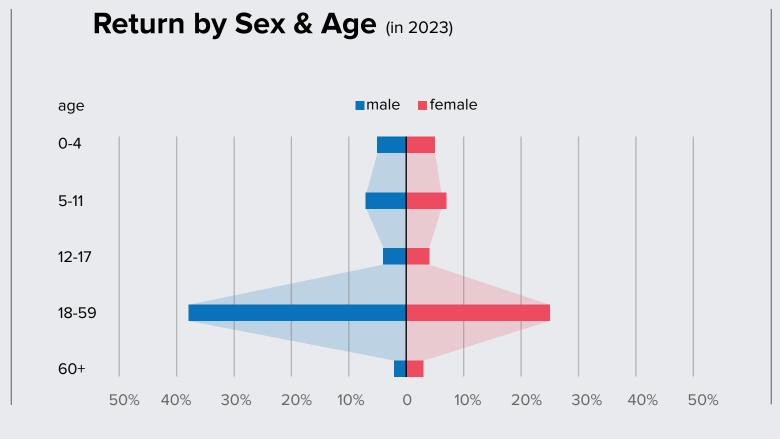
31 December 2023 / Türkiye, Lebanon, Jordan, Iraq, and Egypt

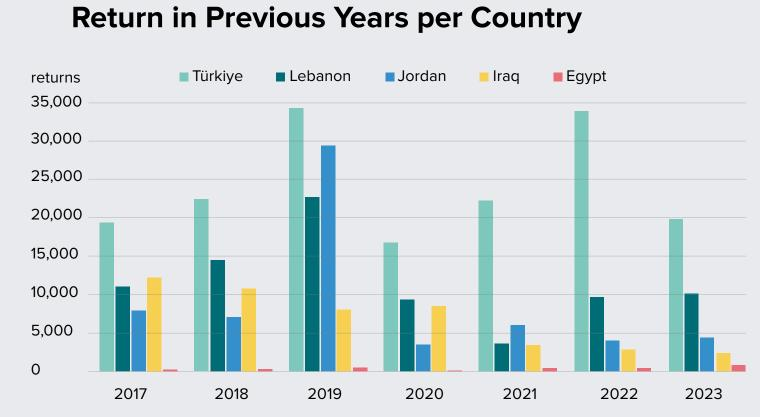
Regional Return Development





Return by Governorate of Origin (in 2023) Aleppo Ar Raqqa Deir-ez-zor Al Hassakeh **Rural Damascus** Damascus Hama Lattakia Quneitra Tartous As Sweida 3,000 6,000 12,000 15,000 9,000









Resettlement Trends

31 December 2023 / Türkiye, Lebanon, Jordan, Iraq, and Egypt

Resettlement Submissions & Departures in 2023

2023 Submissions and Resubmissions 35,656

2023 Departures **29,769**





