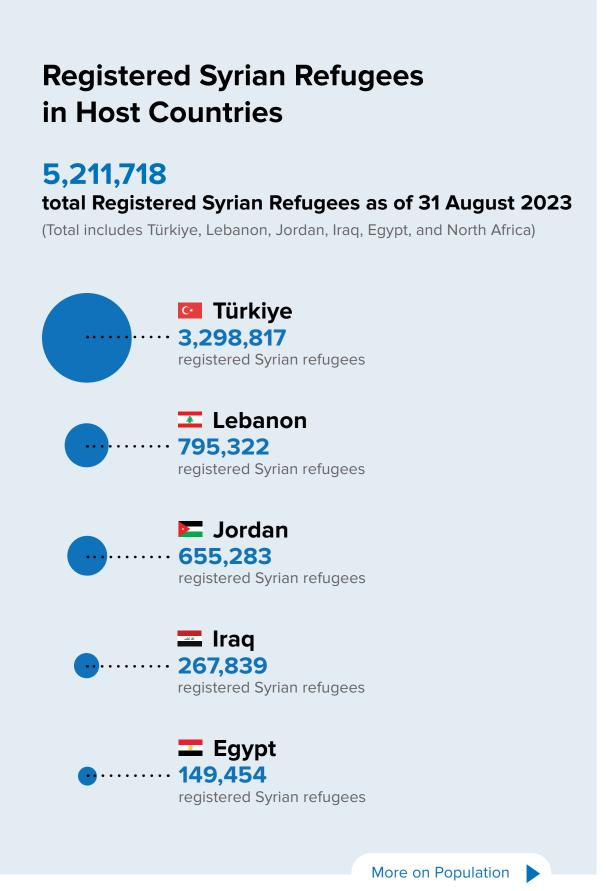


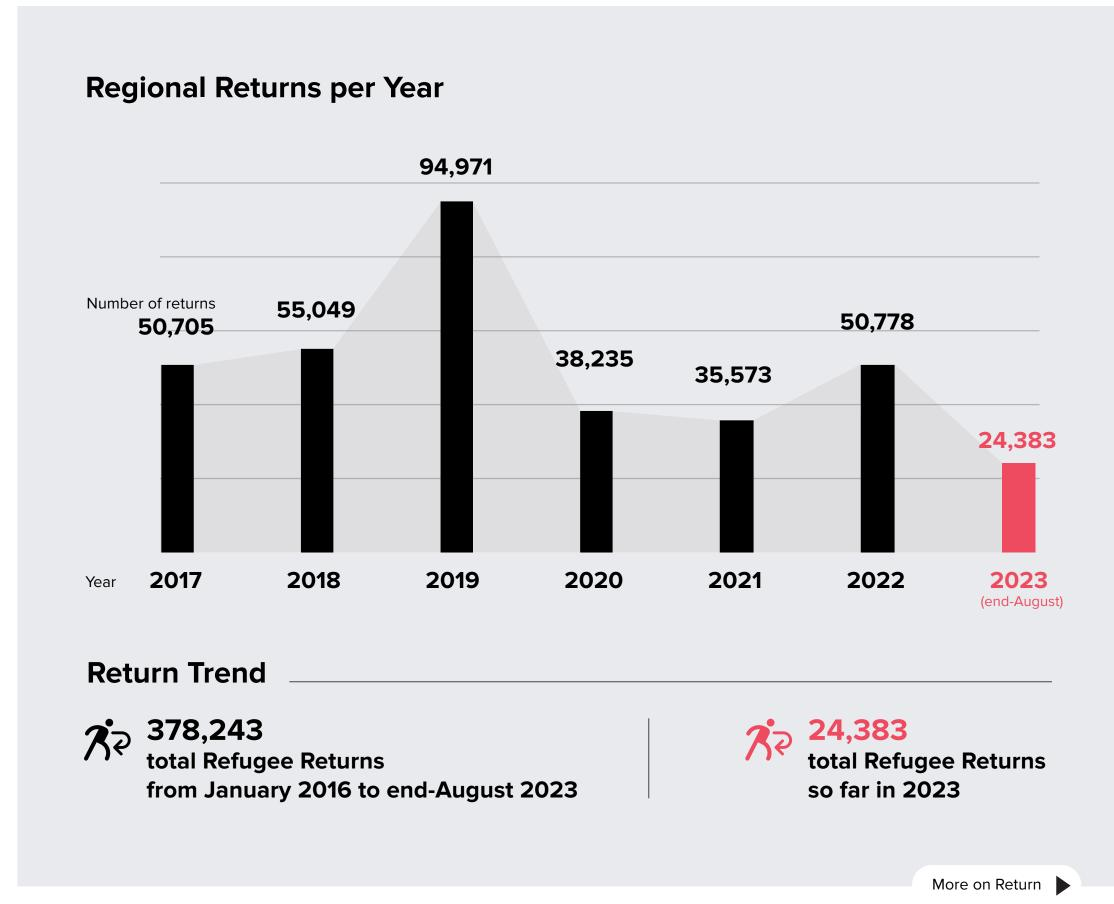


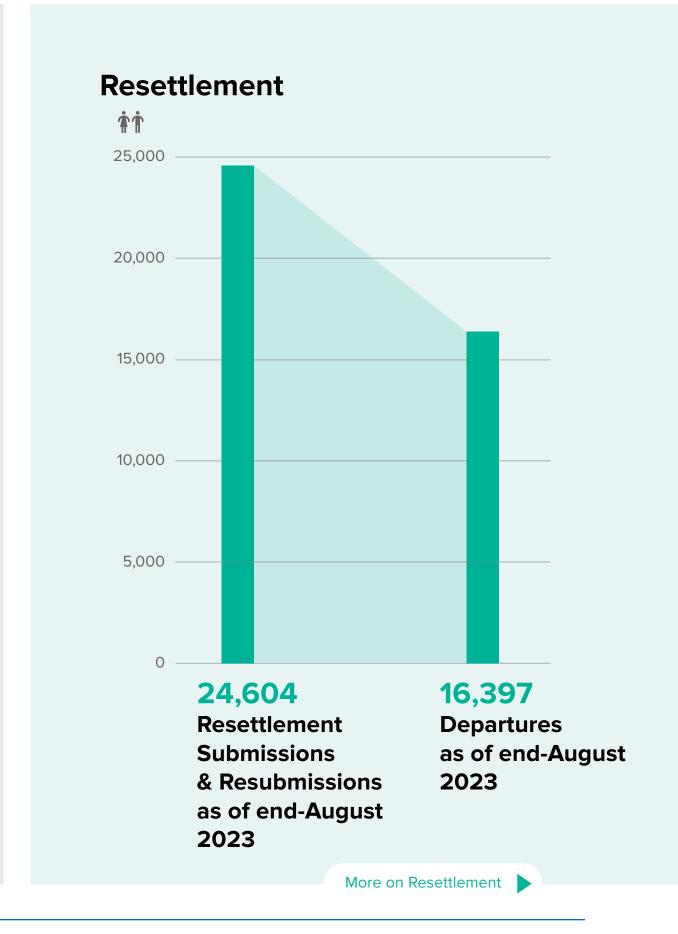
Durable Solutions

31 August 2023 / Türkiye, Lebanon, Jordan, Iraq, and Egypt

Durable solutions for refugees from Syria are based on a comprehensive protection and solutions strategy which seeks to: 1) support host country and community resilience; 2) enable refugee self-reliance, including access to services, legal work opportunities and livelihoods; 3) expand access to resettlement in third countries and other complementary pathways, and; 4) plan for the return of refugees to Syria, on a voluntary basis, when conditions for a safe, dignified and sustainable return are in place.







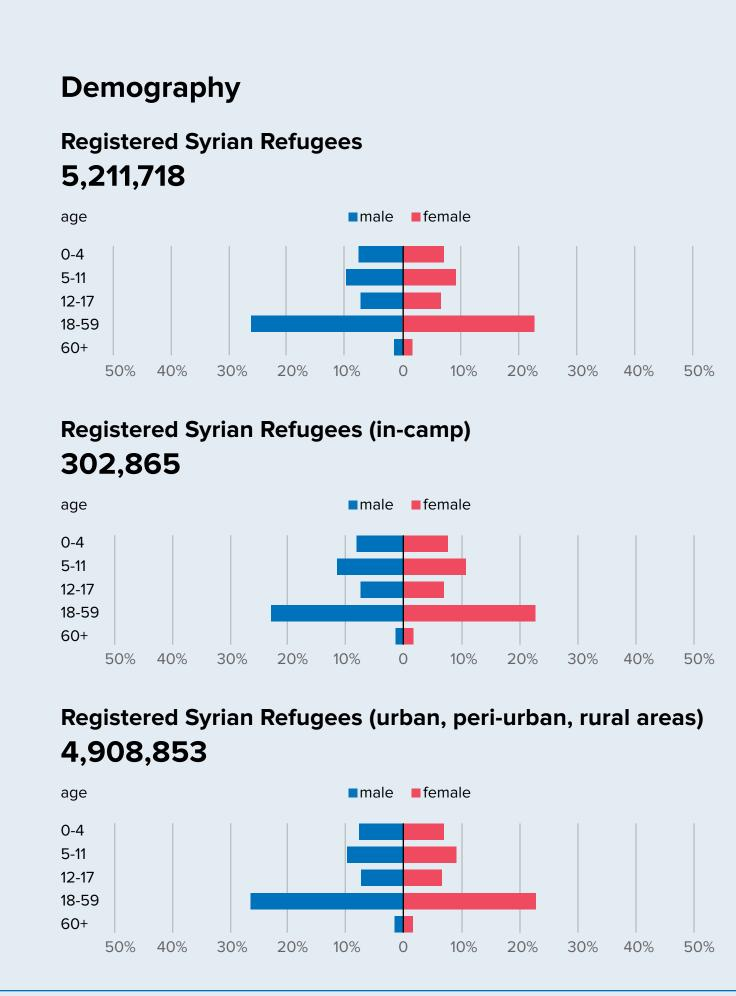




Registered Syrian Refugees in Host Countries

31 August 2023 / Türkiye, Lebanon, Jordan, Iraq, and Egypt

Registered Syrian Refugees in Host Countries 5,211,718 total Registered Syrian Refugees so far in 2023 (Total includes Türkiye, Lebanon, Jordan, Iraq, Egypt, and North Africa) **Türkiye** 3,298,817 registered Syrian refugees **Lebanon** 795,322 registered Syrian refugees **Jordan** 655,283 registered Syrian refugees **Iraq** 267,839 registered Syrian refugees **Egypt** 149,454 registered Syrian refugees



Key Facts





48% of the registered Syrian refugees are children under the age of 18.



94% of Syrian refugees across the region reside within the host community, mainly in urban areas; **6%** reside in camps.



Syrian refugee youth aged between 15 and 24 years old constitute around 20% of the total registered Syrian population in the five countries.



In Jordan, 34% of refugee families were found to have have at least one member with one or more disabilities. In Lebanon, 30% of Syrian refugee households were found to have at least one member with a disability.





Return Trends

31 August 2023 / Türkiye, Lebanon, Jordan, Iraq, and Egypt

Total Monitored Returns since 2016

378,243

Türkiye 169,425
Lebanon 83,610
Jordan 67,860
Iraq 54,636
Egypt 2,712

Total Monitored Returns in 2023

24,383

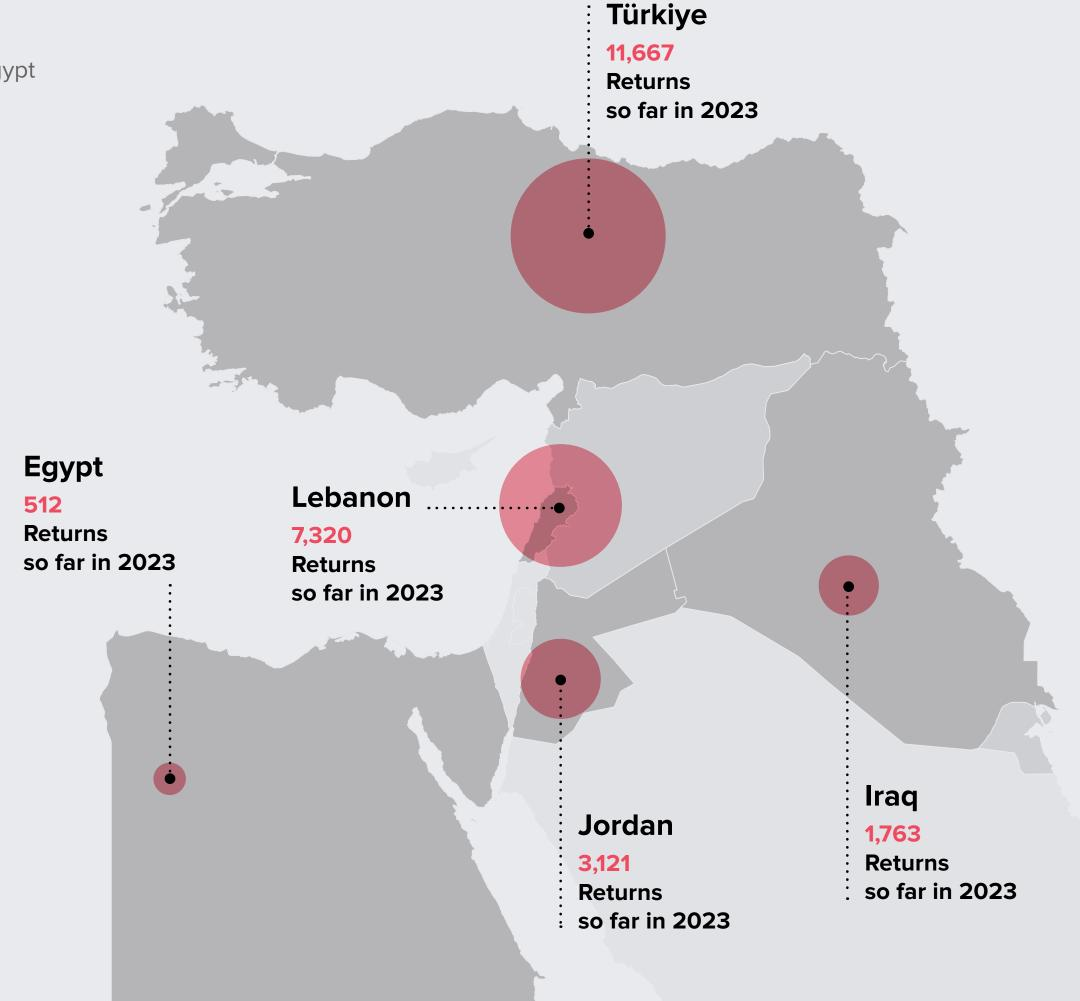
 Türkiye
 11,667

 Lebanon
 7,320

 Jordan
 3,121

 Iraq
 1,763

 Egypt
 512



Return Average

Daily Return Average in 2023

100

Monthly Return Average in 2023

3,048

Notes:

- 1. The numbers reported are only those verified or monitored by UNHCR and do not reflect the entire number of returns, which may be significantly higher.
- 2. Data until approximately 31 August 2023.
- 3. Data for Lebanon includes only those verified by UNHCR; General Security reported additional figures from their Group Returns and of these a total of 103 individuals were not known to UNHCR in the 2022 movements.
- 4. Data for Lebanon includes only those verified by UNHCR; General Security reported additional figures from their Group Returns and of these a total of 159 individuals were not known to UNHCR in the 2020 movements.
- 5. Data for Lebanon includes only those verified by UNHCR, General Security reported additional figures from their Group Returns and of these a total of 1,389 individuals were not known to UNHCR in the 2019 movements
- 6. Data from 1 January 2016 to approximately 31 August 2023.





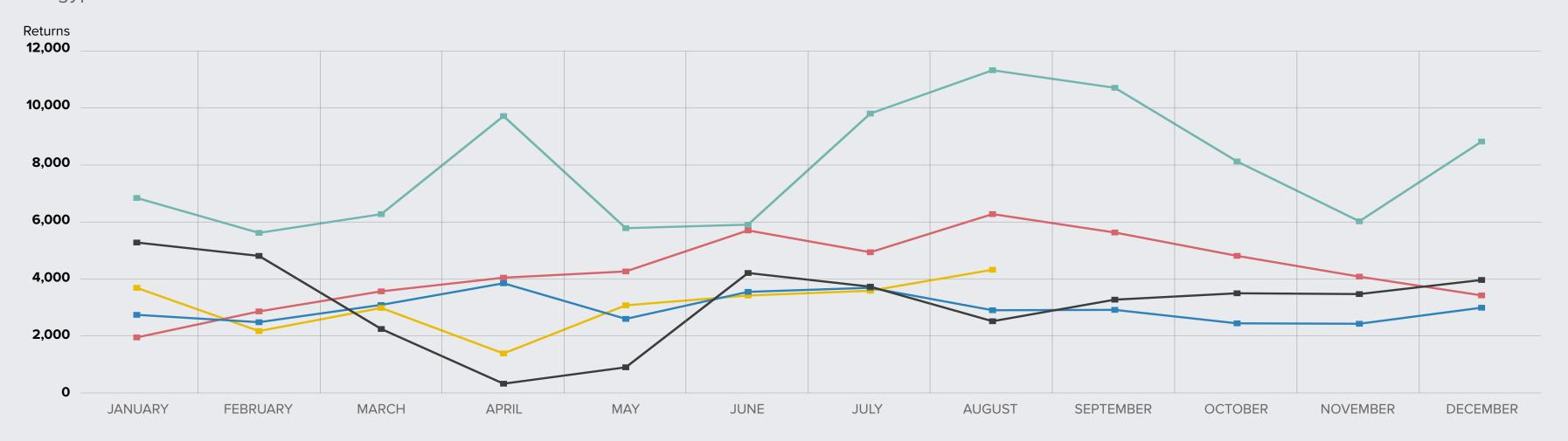
Return Trends

31 August 2023 / Türkiye, Lebanon, Jordan, Iraq, and Egypt

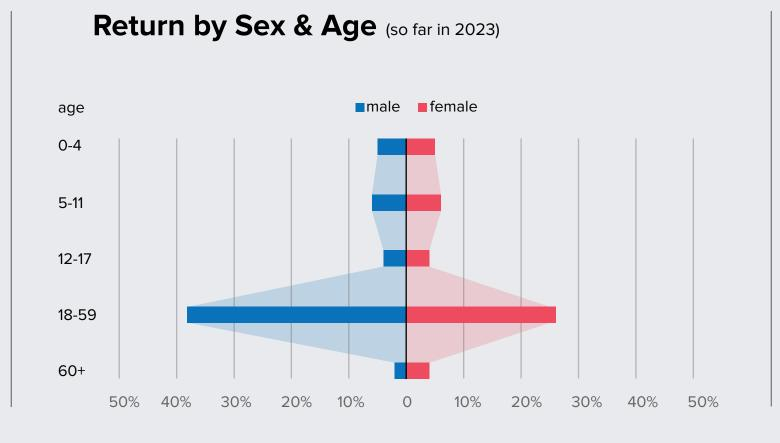
Regional Return Development

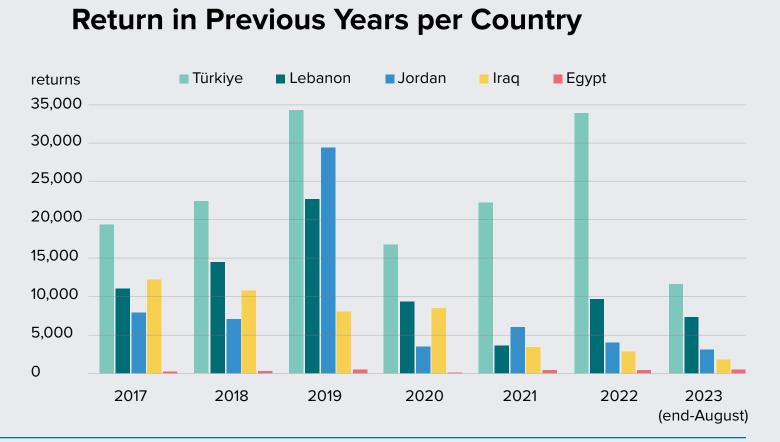
Data Source: UNHCR data portal





Return by Governorate of Origin (so far in 2023) Aleppo Ar Raqqa Deir-ez-zor Al Hassakeh **Rural Damascus** Damascus Lattakia Quneitra Tartous As Sweida 2,000 4,000 10,000 6,000 8,000









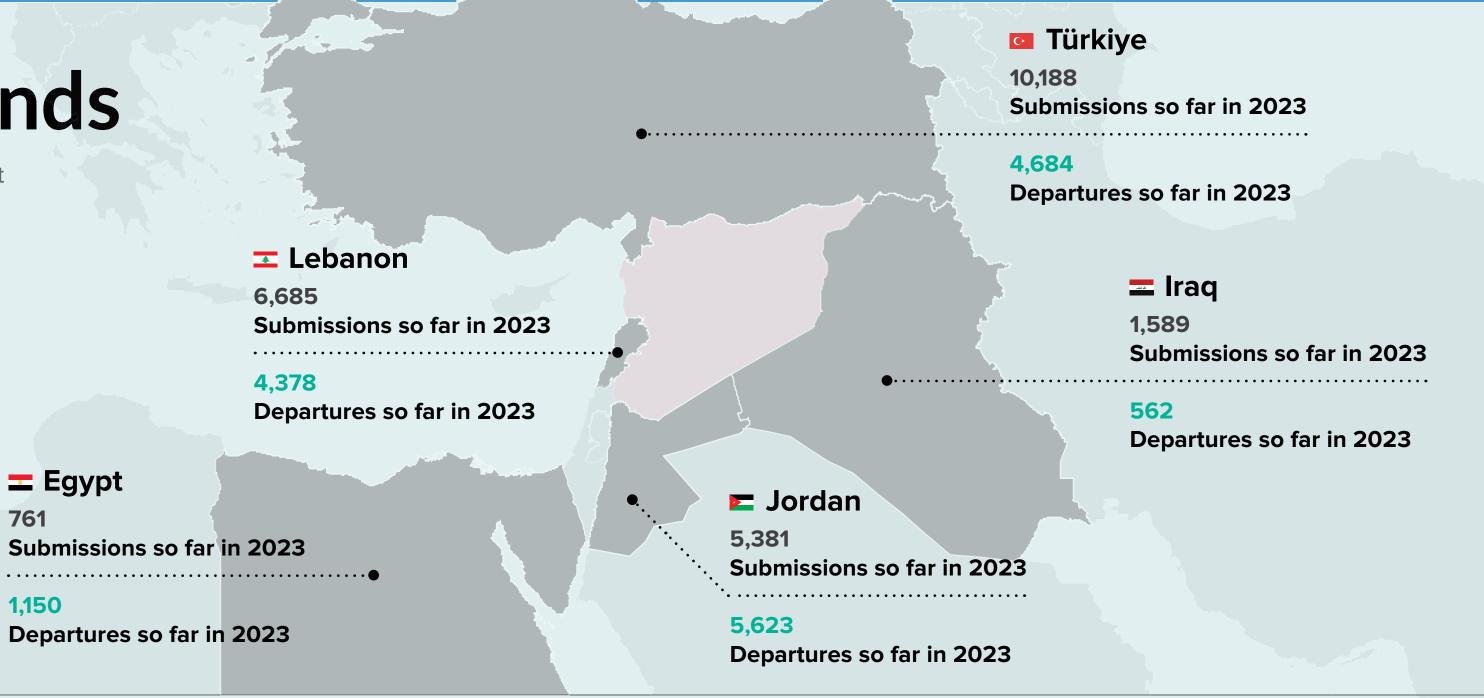
Resettlement Trends

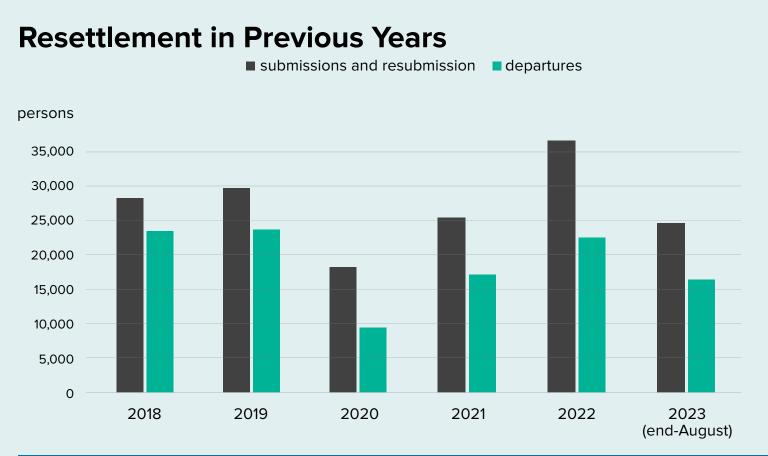
31 August 2023 / Türkiye, Lebanon, Jordan, Iraq, and Egypt

Resettlement Submissions & Departures so far in 2023

2023 Submissions and Resubmissions 24,604

2023 Departures 16,397





1,150

