

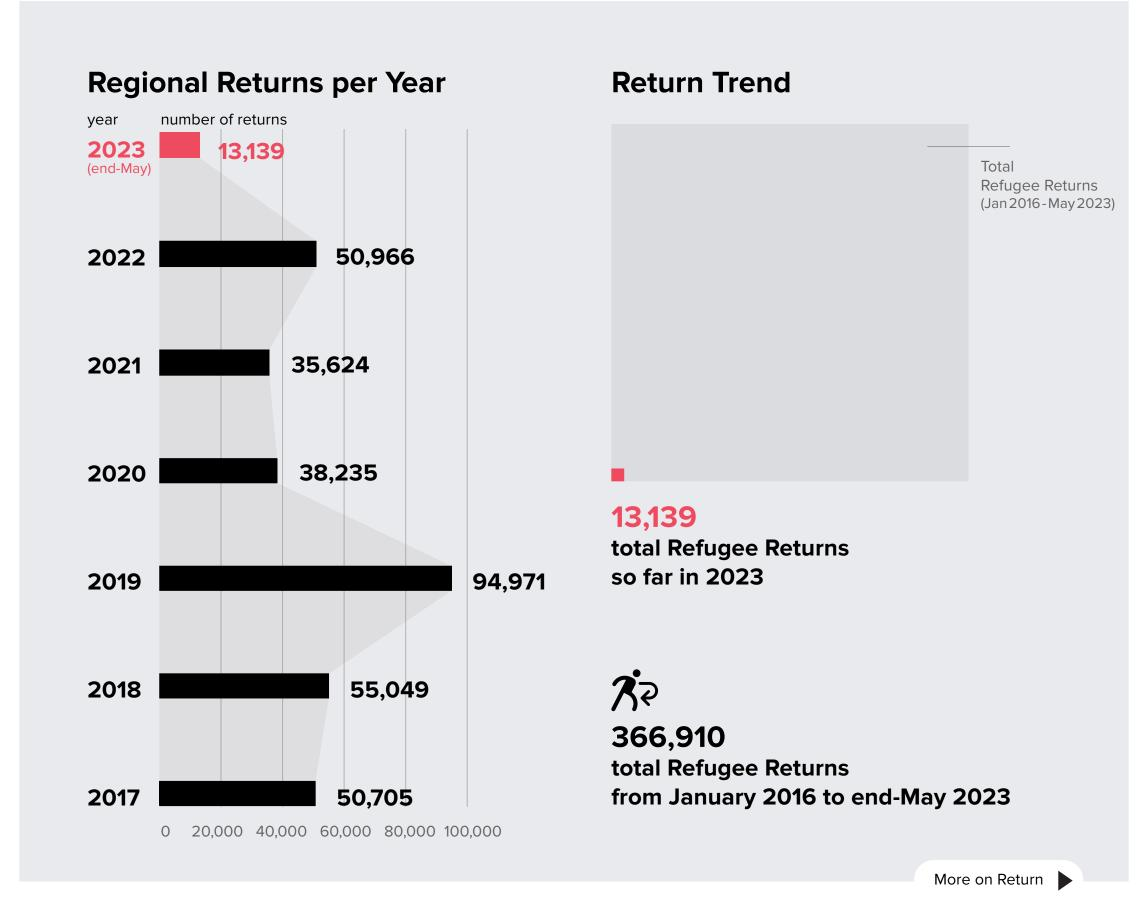


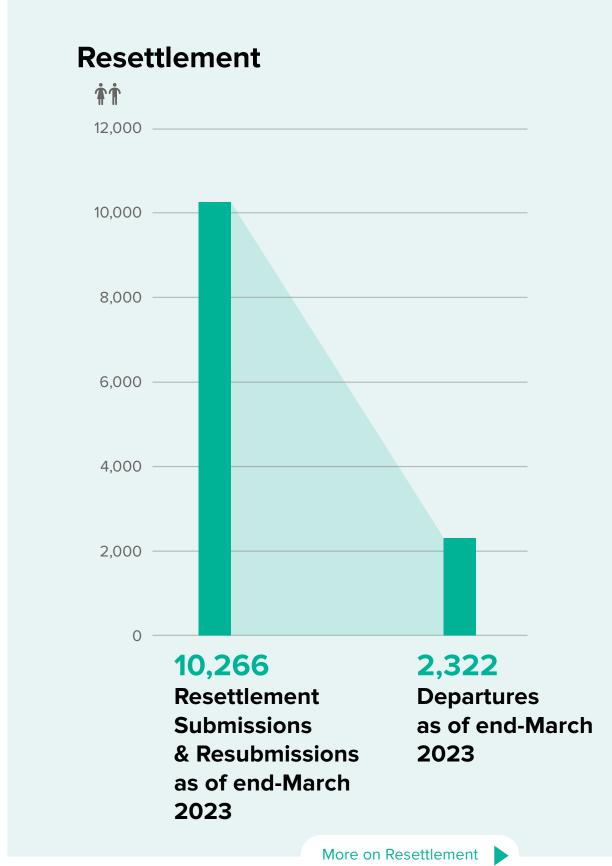
Durable Solutions

31 May 2023 / Egypt, Iraq, Jordan, Lebanon, and Türkiye

Durable solutions for refugees from Syria are based on a comprehensive protection and solutions strategy which seeks to: 1) support host country and community resilience; 2) enable refugee self-reliance, including access to services, legal work opportunities and livelihoods; 3) expand access to resettlement in third countries and other complementary pathways, and; 4) plan for the return of refugees to Syria, on a voluntary basis, when conditions for a safe, dignified and sustainable return are in place.

Registered Syrian Refugees in Host Countries 5,310,391 total Registered Syrian Refugees as of 31 May 2023 (Total includes Türkiye, Iraq, Egypt, Lebanon, Jordan, and North Africa) Türkiye 3,388,698 registered Syrian refugees Iraq ····· 263,941 registered Syrian refugees **Egypt** • · · · · · · 147,401 registered Syrian refugees **Lebanon** ··· 805,326 registered Syrian refugees **Jordan** ···· 660,022 registered Syrian refugees





More on Population

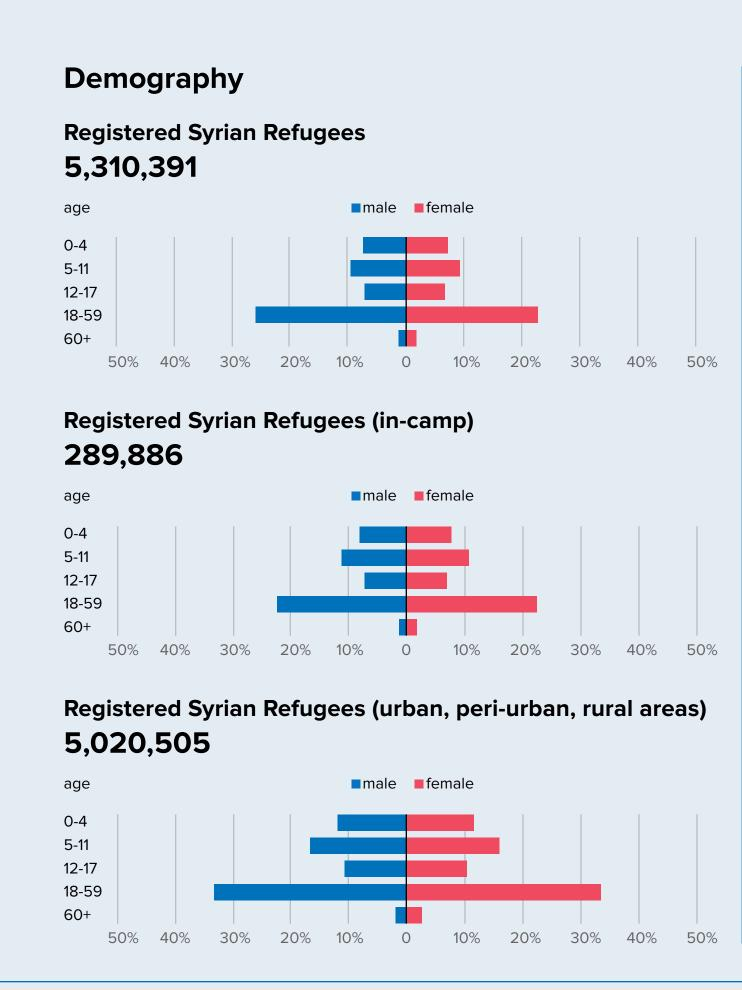




Registered Syrian Refugees in Host Countries

31 May 2023 / Egypt, Iraq, Jordan, Lebanon, and Türkiye

Registered Syrian Refugees in Host Countries 5,310,391 total Registered Syrian Refugees in 2023 (Total includes Türkiye, Iraq, Egypt, Lebanon, Jordan, and North Africa) **Türkiye** 3,388,698 registered Syrian refugees **Iraq** 263,941 registered Syrian refugees **Egypt** 147,401 registered Syrian refugees **Lebanon** 805,326 registered Syrian refugees **Jordan** 660,022 registered Syrian refugees



Key Facts





48% of the registered Syrian refugees are children under the age of 18.



95% of Syrian refugees across the region reside within the host community, mainly in urban areas; 5% reside in camps.



Syrian refugee youth aged between 15 and 24 years old constitute around 20% of the total registered Syrian population in the five countries.



In Jordan, 34% of refugee families were found to have have at least one member with one or more disabilities. In Lebanon, 30% of Syrian refugee households were found to have at least one member with a disability.





Return Trends

31 May 2023 / Egypt, Iraq, Jordan, Lebanon, and Türkiye

Total Monitored Returns since 2016

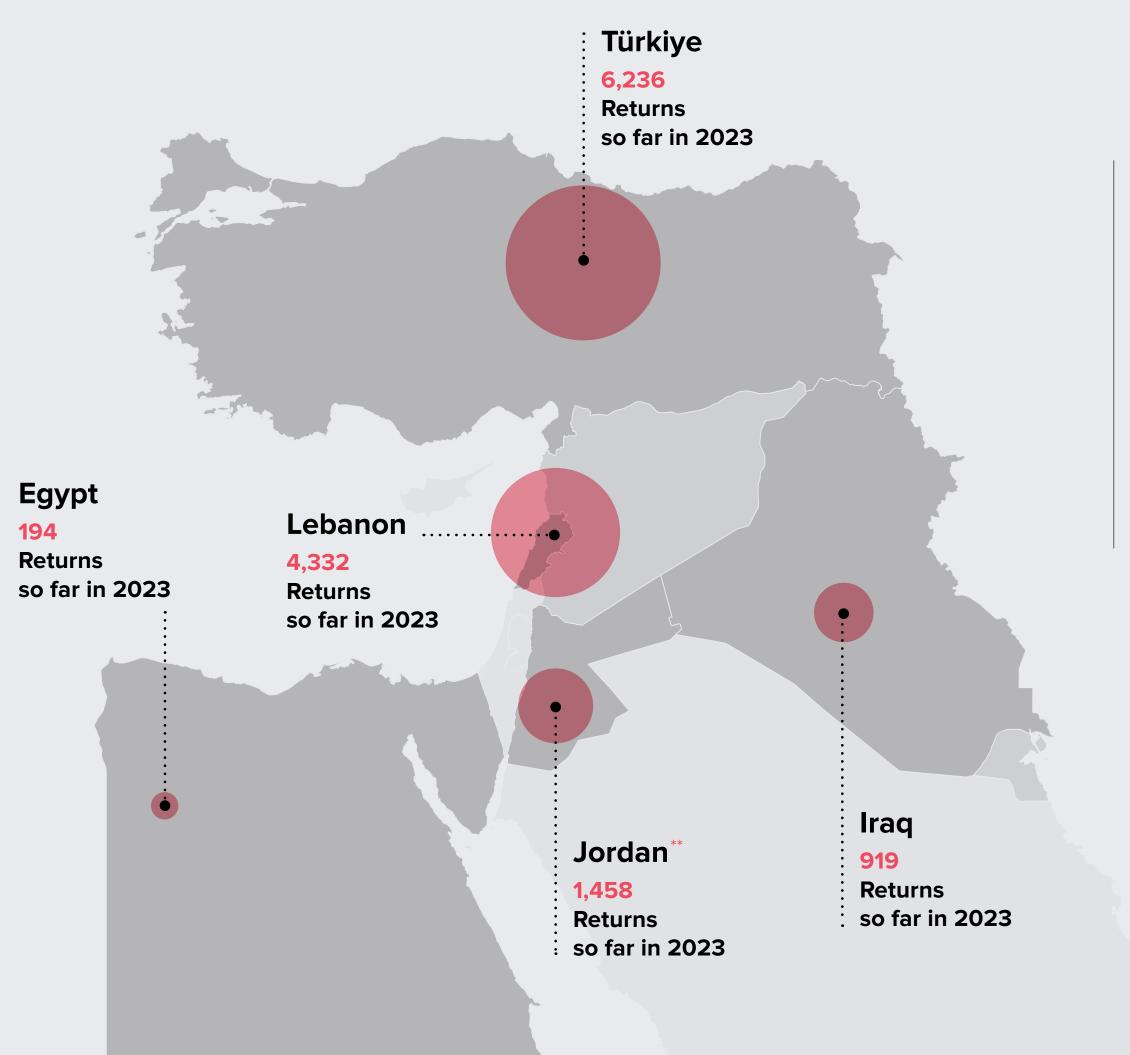
366,910

163,994 Türkiye 53,792 Iraq 2,394 **Egypt** 80,622 Lebanon 66,108 Jordan

Total Monitored Returns in 2023

13,139

Türkiye 6,236 919 Iraq 194 **Egypt** 4,332 Lebanon 1,458 Jordan



Return Average

Daily Return Average in 2023

87

Monthly Return Average in 2023

2,628

^{*} The numbers reported are only those verified or monitored by UNHCR and do not reflect the entire number of returns, which may be significantly higher.

^{**} Since the re-opening of the border on 15 October 2018, the methodology for returns data was adapted. The return data after 15 October 2018 remains tentative and is undergoing validation and readjustments.





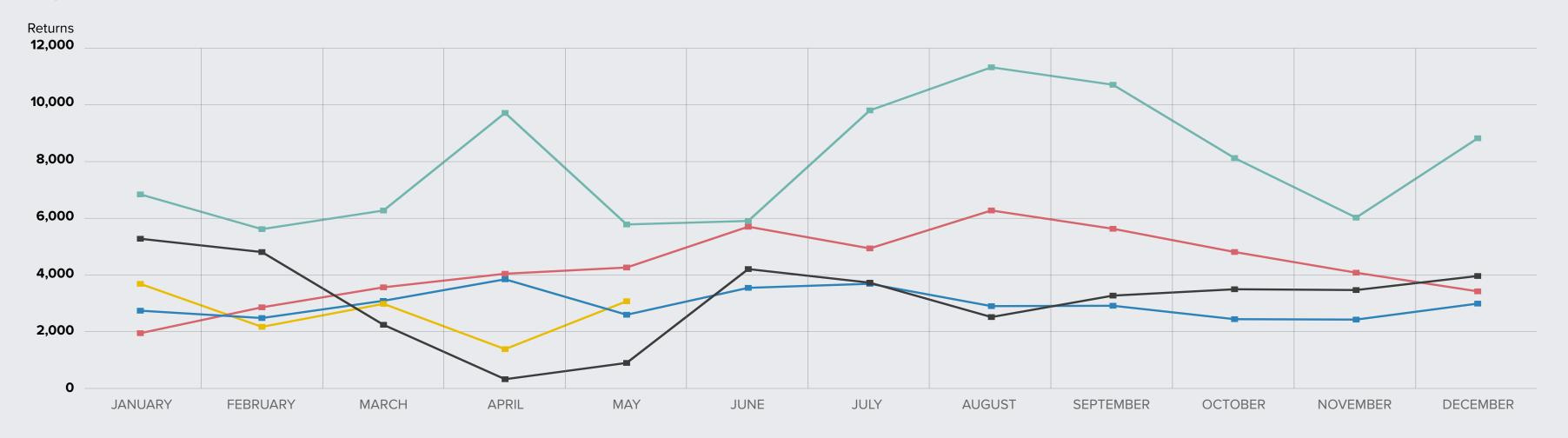
Return Trends

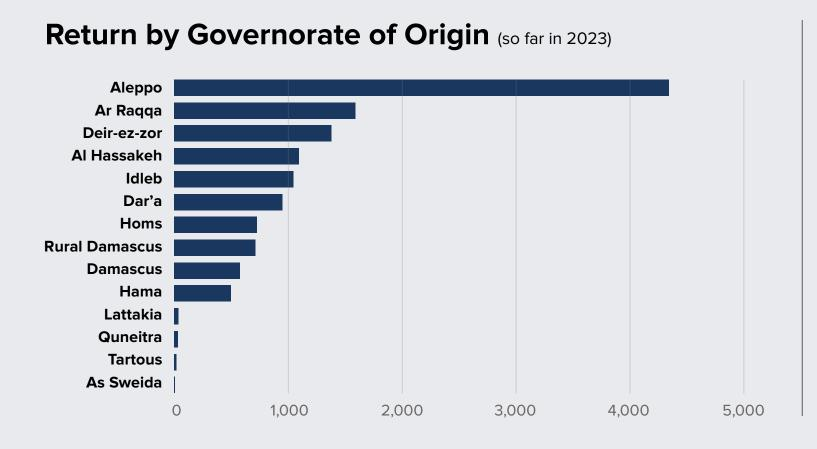
31 May 2023 / Egypt, Iraq, Jordan, Lebanon, and Türkiye

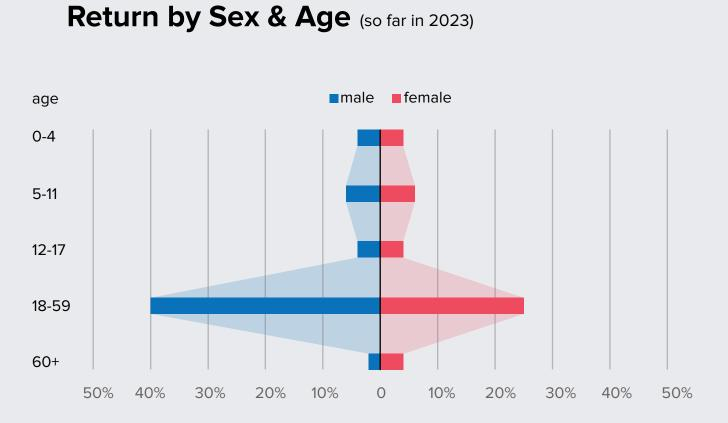
Regional Return Development

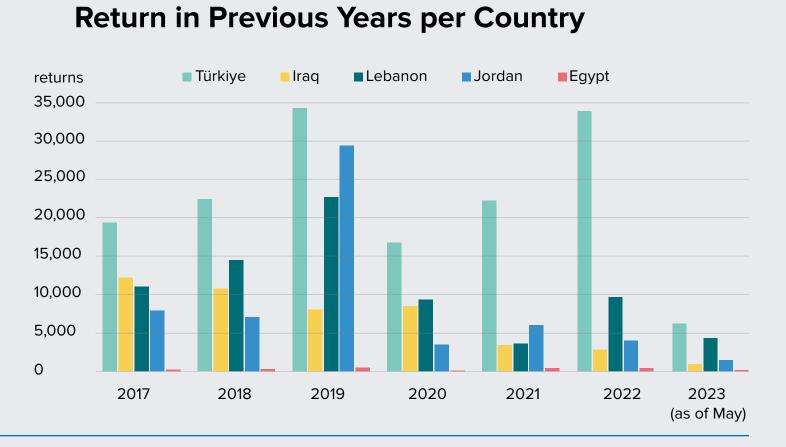
Data Source: UNHCR data portal















Resettlement Trends

Egypt

265

403

31 March 2023 / Egypt, Iraq, Jordan, Lebanon, and Türkiye

Resettlement Submissions & Departures so far in 2023

(Data as of 31 March 2023)

2023 Submissions and Resubmissions 10,266

2023 Departures

2,322



